



Factsheet | 28 June 2019

TwentyFour Income Fund Limited is managed by TwentyFour Asset Management LLP and is a noncellular company limited by shares incorporated in Guernsey and registered as a Closed-ended Collective Investment Scheme with the Guernsey Financial Services Commission. Its shares are traded on the Main Market of the London Stock Exchange.

Fund Objective

The Fund aims to generate attractive risk adjusted returns principally through income distributions.

Investment Approach

The Fund will invest in a diversified portfolio of UK and European Asset Backed Securities. Uninvested cash or surplus capital or assets may be invested on a temporary basis in cash and/ or a range of assets including money market instruments and government bonds. Efficient portfolio management techniques will be employed such as currency hedging, interest rate hedging and the use of derivatives such as credit default swaps to mitigate market volatility.

Shareholders may elect to realise all or part of their holdings of Ordinary Shares every three years, the next opportunity for this being at the Company's 2019 AGM. In the event that investors elect to realise all or part of their holdings of Ordinary Shares, the Company may, but shall not be obliged to offer to redeem, repurchase or purchase those Ordinary Shares. Any Ordinary Shares that are not redeemed, repurchased or purchased shall be converted into Realisation Shares. Assets and liabilities attributable to Shareholders holding Realisation Shares will be managed as part of a separate realisation pool and in accordance with an orderly realisation programme with the aim of making progressive returns of cash to the holders of Realisation Shares as soon as practicable.

This is only a summary; details of the Fund's investment policy, including investment restrictions, are set out in the Prospectus.

Further Information and Literature: TwentyFour Asset Management LLP

T. 020 7015 8900

E. sales@twentyfouram.com

W. www.twentyfouram.com

Vontobel

Performance



| Cumulative Performance | 1m | 3m | | 6m | 1y | Зу | 5у |
|------------------------------|------------------------|-------|--------------------|----------------------|--------|--------------------|----------------------------|
| NAV per share inc. dividends | 0.37% | 1.45% | 2. | 99% | 2.71% | 29.40% | 26.52% |
| Discrete Performance | YTD | 2018 | 2017 | 2016 | 2015 | 2014 | Inception |
| NAV per share inc. dividends | 2.99% | 2.39% | 13.51% | 4.28% | -0.12% | 13.38% | 65.18% |
| Rolling Performance | 29/06/201 28/06/201 | | 5/2017 - 6/2018 | 30/06/20 30/06/20 | | 5/2015 - 6/2016 | 30/06/2014 - 30/06/2015 |
| NAV per share inc. dividends | 2.71% | 7. | 66% | 17.01% | б -5 | .49% | 3.45% |

The performance figures shown are in GBP on a mid-to-mid basis inclusive of net reinvested income and, with the exception of share price performance figures, net of all fund expenses. Past performance is not a reliable indicator of future performance. Performance data does not take into account any commissions and costs charged when shares of the portfolio are purchased and disposed of.

Top Ten Holdings

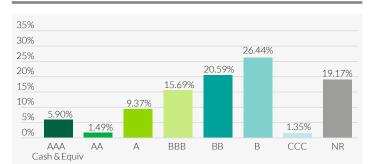
| Security | Sector | % of the whole fund |
|---------------|--------|---------------------|
| VSKH 1 | RMBS | 3.79% |
| TLPNS 1 | RMBS | 3.34% |
| ОРТОМ З | RMBS | 2.63% |
| WARW 2 | RMBS | 2.60% |
| VSKH 2 | RMBS | 2.40% |
| CBFLU 1 | RMBS | 2.39% |
| CASTE 2017-1 | RMBS | 2.30% |
| TPMF 2019-GR4 | RMBS | 2.25% |
| CGMSE 2016-2 | CLO | 2.11% |
| ERF 5 | RMBS | 2.09% |

Fund Facts

| Type of Fund: | Closed-ended investment fund |
|------------------------------|---|
| Listing & Trading: | UKLA Official List; LSE Main Market |
| ISA & SIPP Eligible: | Yes |
| Launch Date: | 6 March 2013 |
| Base Currency: | GBP |
| NAV Calculation: | As of the last business day of each week and each month |
| Dealing: | Daily during LSE opening hours |
| Market Capitalisation: | £596.3 mn |
| Shares in Issue: | 523.1 mn |
| Current Price per Share: | 114p |
| Current NAV per Share: | 112.95p |
| Premium / (Discount) to NAV: | 0.93% |
| Gross Purchase Yield: | 7.45% |
| Interest Rate Duration: | 0.10 yr |
| Credit Spread Duration: | 3.27yr |
| WAL: | 3.92 yr |
| 3yr Volatility: | 2.72% |

A BOUTIQUE OF VONTOBEL ASSET MANAGEMENT

Rating Breakdown



Geographical Breakdown (Issuer)



Calculated on a direct and indirect exposure basis.

Trading Information

| TIDM | TFIF |
|------------------------|--------------|
| ISIN | GG00B90J5Z95 |
| SEDOL | B90J5Z9 |
| Distribution Frequency | Quarterly |
| AMC (%) | 0.75 |
| OCF (%) | 0.99 |

As at 12/12/2018.

Fund Managers





Aza Teeuwen Partner, Portfolio Manager. industry experience . nce 2007



> Douglas Charleston Partner. Portfolio Manager, industry experience since 2006.







Luca Beldi Portfolio Manager, industry experience since 2013.

ESG Integration Policy

The Fund considers environmental, social and governance (ESG) factors in the investment process, utilising an integrated approach.

Key Risks

- All financial investment involves risk. The value of your investment isn't guaranteed, and its value and income will rise and fall. Investors may not get back the full amount invested.
- Past performance is not a reliable indicator of future performance, and the Fund may not achieve its investment objective.
- The Fund invests in structured credit products or asset-backed securities (ABS). The issuer of such products may not receive the full amounts owed to them by underlying borrowers, which would affect the value of the Fund. Credit and prepayment risks also vary by tranche which may affect the Fund's performance.
- The Fund has the ability to use derivatives, including but not limited to FX forwards, for hedging only (EPM). This may magnify gains or losses. Typically, sub-investment grade securities will have a higher risk of issuer default, and are generally considered to be more illiquid than investment grade securities.

Further Information



TwentyFour AM John Magrath Tel. 020 7015 8912 john.magrath@twentyfouram.com

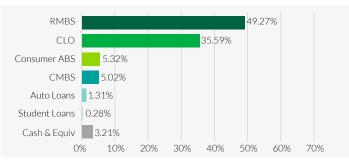


Numis Securities Chris Gook Tel. 020 7260 1378 c.gook@numis.com

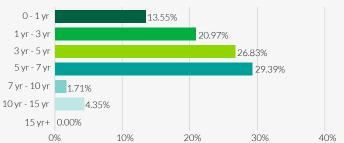
Further information on fund charges and costs are included on our website at www.twentyfouram.com

THIS FACTSHEET IS FOR FINANCIAL ADVISERS AND INSTITUTIONAL/PROFESSIONAL INVESTORS ONLY. NO OTHER PERSONS SHOULD RELY ON THE INFORMATION CONTAINED WITHIN THIS DOCUMENT. No recommendations to buy or sell investments are implied. The fund average rating is a weighted average calculation based on each bond's rating according to the fund's rating methodology. For non-rated bonds, an internal rating is applied. Tax assumptions may change if the law changes and the value of tax relief will depend upon individual circumstances. In making any investment in TwentyFour Income Fund, investors should rely solely on the Prospectus and the Key Information Document (KID) and not the summary set out in this document. The Prospectus and KID are available in English at www.twentyfourincomefund.com . For definitions of the investment terminology used within this document please see glossary at: https://twentyfouram.com/ al www.twentyrourn.etail.com in the definition of the investment cleans document please see glossary at https://wentyrourn.etail.com/ asset Management LLP will make all reasonable endeavours to comply with the Solvency II Regulations 2015 Article 256. Please contact the Compliance Department at compliance@twentyfouram.com for more information. TwentyFour Asset Management LLP is a Limited Liability Partnership incorporated in England under Partnership No. OC335015 with its registered office at 8th Floor, The Monument Building, 11 Monument Street, London EC3R 8AF and is authorised and regulated in the UK by the Dispersion of the Management at 2020 and the street at th Financial Conduct Authority, FRN No. 481888.

Sector Breakdown



Weighted Average Life Breakdown



Recent Dividends

| Туре | Ex-div date | Payment date | Amount |
|-------------|-------------|--------------|--------|
| 4th final | 18/04/2019 | 30/04/2019 | 1.95p |
| 3rd interim | 17/01/2019 | 31/01/2019 | 1.50p |
| 2nd interim | 18/10/2018 | 31/10/2018 | 1.50p |
| 1st interim | 19/07/2018 | 31/07/2018 | 1.50p |
| 4th final | 19/04/2018 | 31/04/2018 | 2.73n |