

In Focus

May 8, 2017

ECONOMICS

Avery Shenfeld (416) 594-7356 avery.shenfeld@cibc.ca

Benjamin Tal (416) 956-3698 *benjamin.tal@cibc.ca*

Andrew Grantham (416) 956-3219 andrew.grantham@cibc.ca

Royce Mendes (416) 594-7354 royce.mendes@cibc.ca

Nick Exarhos (416) 956-6527 nick.exarhos@cibc.ca

Who Cares: The Economics of Caring For Aging Parents

by Benjamin Tal and Royce Mendes

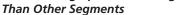
The trend is clear. An aging population combined with longer life spans and strained social services has in recent years seen more and more Canadians taking on the role of caregiver for their aging parents. And, in the coming years that tendency is only likely to intensify.

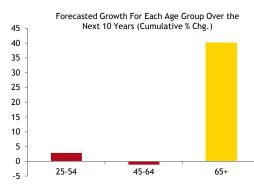
A decade ago the share of Canadians aged 65 and older was hovering around 14% before rising to 17%, at which it currently sits. But, looking ahead, there is going to be explosive growth in the older demographic (Chart 1), suggesting that the share is not only going to increase, the pace of change is actually going to accelerate over the coming decade, reaching roughly 22% by 2027 (Chart 2, left).

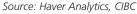
Canada's changing demographic will have wide-ranging effects. Everything from interest rates to consumer preferences will see an impact. Some of the most direct impacts, however, will be felt by those who will be assuming a caregiver role for their parents. And, as it stands right now, it appears that Canadians who would usually be associated with a such a role will represent a much smaller share of the overall economy (Chart 2, right). There will be a number of costs for these Canadians to bear, including both out-of-pocket expenses and loss of labour income due to time spent caring for aging parents.

Close to 2 million Canadians, or 14%¹ of those with parents over the age of 65, incur care-related out-of pocket costs. On average that cost is \$3,300 a year per caregiver, translating into an annual cost of just over \$6 billion to the overall economy. And, in all likelihood, that number understates the actual cost. Research conducted in the US suggests that when it comes to

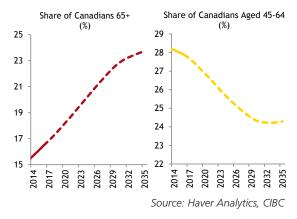
Chart 1 Older Demographic is Growing Much Faster







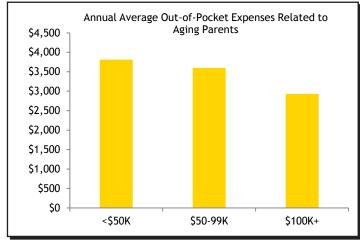




http://economics.cibccm.com

Chart 3

Lower Income Canadians Incur Higher Direct Costs Associated with Aging Parents



Source: CIBC Aging Parents Poll

assessing care related to out-of-pocket expenses, survey respondents usually underestimate the amount they actually spend.

Many of these direct costs are being borne by those with lower incomes. Canadians earning less than \$50K per year spend on average 30% more than people earning more than \$100K (Chart 3), implying a much greater cost relative to incomes. Regionally, the eastern and western most provinces face the highest direct costs, with Ontario and Quebec below the national average (Chart 4).

But direct costs pale in comparison to labour-related costs, which represent the amount of time Canadians take out of their work week to care for aging parents.

Chart 4



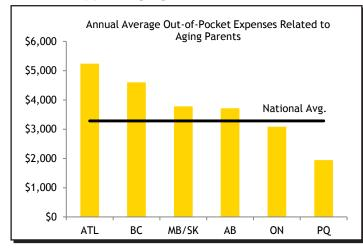
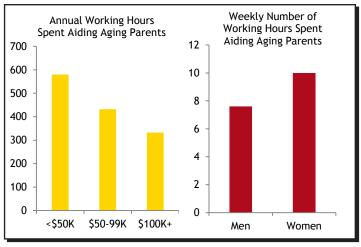


Chart 5 Lower Income Canadians Spend the Most Time Aiding Aging Parents (L), So Do Women (R)



Source: CIBC Aging Parents Poll

Close to 30% of workers with parents over the age of 65 take time off from work. These people sacrifice roughly 450 working hours a year.

Given the average wage in Canada, that translates into roughly \$27 billion of lost income or foregone vacation time. And, that doesn't even take into account the reduced potential for job mobility or promotion that could be associated with taking that amount of time off from work.

Again the likelihood of needing to take time off to care for a parent increases as you move down the income scale (Chart 5, left). It's worth noting that there is also a clear gender story here, with women taking 30% more time

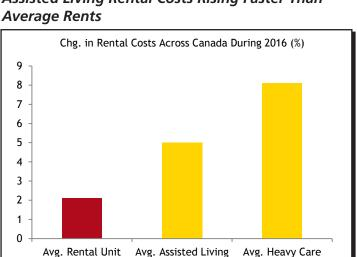


Chart 6 Assisted Living Rental Costs Rising Faster Than

Source: CIBC Aging Parents Poll

off than men to care for aging parents (Chart 5, right).

Combining those direct and indirect costs, we are talking about an estimated \$33 billion annually, and that will only grow over time. In fact, in real dollars, we estimate that costs will mushroom by more than 20% over the next ten years due solely to the changing demographics. Add in the fact that costs associated with the elderly are already rising faster than the pace of inflation because of the high demand for such goods and services (Chart 6), and you can see that this will be a major consideration for a number of Canadians.

Note

(1) Source: CIBC Aging Parents Poll. From March 16th to March 20th 2017 an online survey was conducted among 3,034 randomly selected Canadian adults who are Angus Reid Forum panellists. The margin of error—which measures sampling variability—is +/- 1.7%, 19 times out of 20. The results have been statistically weighted according to education, age, gender and region (and in Quebec, language) Census data to ensure a sample representative of the entire adult population of Canada. Discrepancies in or between totals are due to rounding.

CIBC World Markets Inc., CIBC World Markets Corp., CIBC World Markets Plc., CIBC Australia Limited and certain other corporate banking and capital markets activities of Canadian Imperial Bank of Commerce operate under the brand name CIBC Capital Markets.

This report is issued and approved for distribution by (a) in Canada, CIBC World Markets Inc., a member of the Investment Industry Regulatory Organization of Canada, the Toronto Stock Exchange, the TSX Venture Exchange and a Member of the Canadian Investor Protection Fund, (b) in the United Kingdom, CIBC World Markets plc, which is regulated by the Financial Services Authority, and (c) in Australia, CIBC Australia Limited, a member of the Australian Stock Exchange and regulated by the ASIC (collectively, "CIBC") and (d) in the United States either by (i) CIBC World Markets Inc. for distribution only to U.S. Major Institutional Investors ("MII") (as such term is defined in SEC Rule 15a-6) or (ii) CIBC World Markets Corp., a member of the Financial Industry Regulatory Authority. U.S. MIIs receiving this report from CIBC World Markets Inc. (the Canadian broker-dealer) are required to effect transactions (other than negotiating their terms) in securities discussed in the report through CIBC World Markets Corp. (the U.S. broker-dealer).

This report is provided, for informational purposes only, to institutional investor and retail clients of CIBC World Markets Inc. in Canada, and does not constitute an offer or solicitation to buy or sell any securities discussed herein in any jurisdiction where such offer or solicitation would be prohibited. This document and any of the products and information contained herein are not intended for the use of private investors in the United Kingdom. Such investors will not be able to enter into agreements or purchase products mentioned herein from CIBC World Markets plc. The comments and views expressed in this document are meant for the general interests of wholesale clients of CIBC Australia Limited.

This report does not take into account the investment objectives, financial situation or specific needs of any particular client of CIBC. Before making an investment decision on the basis of any information contained in this report, the recipient should consider whether such information is appropriate given the recipient's particular investment needs, objectives and financial circumstances. CIBC suggests that, prior to acting on any information contained herein, you contact one of our client advisers in your jurisdiction to discuss your particular circumstances. Since the levels and bases of taxation can change, any reference in this report to the impact of taxation should not be construed as offering tax advice; as with any transaction having potential tax implications, clients should consult with their own tax advisors. Past performance is not a guarantee of future results.

The information and any statistical data contained herein were obtained from sources that we believe to be reliable, but we do not represent that they are accurate or complete, and they should not be relied upon as such. All estimates and opinions expressed herein constitute judgments as of the date of this report and are subject to change without notice. This report may provide addresses of, or contain hyperlinks to, Internet web sites. CIBC has not reviewed the linked Internet web site of any third party and takes no responsibility for the contents thereof. Each such address or hyperlink is provided solely for the recipient's convenience and information, and the content of linked third-party web sites is not in any way incorporated into this document. Recipients who choose to access such third-party web sites or follow such hyperlinks do so at their own risk.

© 2017 CIBC World Markets Inc. All rights reserved. Unauthorized use, distribution, duplication or disclosure without the prior written permission of CIBC World Markets Inc. is prohibited by law and may result in prosecution.