

# **TwentyFour Income Fund**

This Factsheet is for professional UK investors only/not for public viewing or distribution

**TwentyFour Income Fund** Limited (the 'Company', 'Fund') is managed by TwentyFour Asset Management LLP and is a non-cellular company limited by shares incorporated in Guernsey and registered as a closed-ended collective investment scheme with the Guernsey Financial Services Commission. Its shares are traded on the Main Market of the London Stock Exchange.

#### **Fund Objective**

The Fund aims to generate attractive risk adjusted returns principally through income distributions.

#### Investment Approach

The fund will invest in a diversified portfolio of predominantly UK and European Asset Backed Securities. Uninvested cash or surplus capital or assets may be invested on a temporary basis in cash and/or a range of assets including money market instruments and government bonds. Efficient portfolio management techniques can be employed such as currency hedging, interest rate hedging and the use of derivatives such as credit default swaps to help mitigate market volatility. Shareholders may elect to realise all or part of their holdings of Ordinary Shares every three years. In the event that investors elect to realise all or part of their holdings of Ordinary Shares, the Company may, but shall not be obliged to offer to redeem, repurchase or purchase those Ordinary Shares. Any Ordinary Shares that are not redeemed, repurchased or purchased shall be converted into Realisation Shares. Assets and liabilities attributable to Shareholders holding Realisation Shares will be managed as part of a separate realisation pool and in accordance with an orderly realisation programme with the aim of making progressive returns of cash to the holders of Realisation Shares as soon as practicable. This is only a summary; details of the investment policy, including investment restrictions, are set out in the Prospectus.

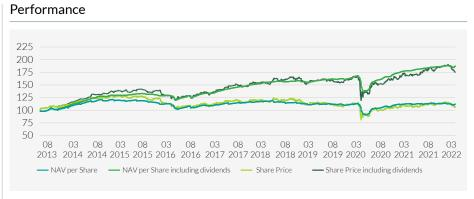
#### Fund Facts

| Type of Fund:                          | Closed-ended investment<br>fund                         |
|--|---|
| Listing & Trading:                     | UKLA Official List; LSE Main<br>Market                  |
| ISA & SIPP Eligible:                   | Yes   |
| Launch Date:                           | 6 March 2013  |
| Base Currency:                         | GBP   |
| NAV Calculation:                       | As of the last business day of each week and each month |
| Dealing:                               | Daily during LSE opening<br>hours                       |
| Market Capitalisation:                 | £683.7 mn   |
| Shares in Issue:                       | 638.9 mn  |
| Current Price per Share:               | 107.00p   |
| Current NAV per Share:                 | 112.45p   |
| Premium / (Discount) to NAV:           | -4.85%  |
| Gross Purchase Yield:                  | 8.69%   |
| Gross Mark-to-Market<br>(MTM) Yield:   | 8.51%   |
| Interest Rate Duration:                | 0.08 yr   |
| Credit Spread Duration:                | 2.77 yr   |
| WAL:                                   | 3.26 yr   |
| 3yr Volatility:                        | 11.32%  |
| Repo Funding (max. 25% of net assets): | -2.05%  |

#### Further Information and Literature: TwentyFour Asset Management LLP

- T. 020 7015 8900
- E. sales@twentyfouram.com
- W. twentyfouram.com





| Cumulative Performance       | 1m                     | Зm    |                    | 6m                     | 1y    | Зy                 | 5y                         |
|------------------------------|------------------------|-------|--------------------|------------------------|-------|--------------------|----------------------------|
| NAV per share inc. dividends | 0.61%                  | 0.15% | 6 1.               | 38%                    | 5.55% | 18.42%             | 32.70%                     |
| Discrete Performance         | YTD                    | 2021  | 2020               | 2019                   | 2018  | 2017               | Inception                  |
| NAV per share inc. dividends | 0.15%                  | 7.85% | 5.97%              | 5.04%                  | 2.39% | 13.51%             | 92.89%                     |
| Rolling Performance          | 31/03/202<br>31/03/202 |       | 3/2020 -<br>3/2021 | 29/03/201<br>31/03/202 |       | 3/2018 -<br>3/2019 | 31/03/2017 -<br>29/03/2018 |
| NAV per share inc. dividends | 5.55%                  | 27    | .54%               | -12.03%                | 1.    | 57%                | 10.33%                     |

Past performance is not a reliable indicator of future performance. The performance figures shown are in GBP on a mid-to-mid basis inclusive of net reinvested income and net of all fund expenses. Performance data does not take into account any commissions and costs charged when shares of the fund are issued and redeemed. The value of an investment and the income from it can fall as well as rise as a result of market and currency fluctuations and you may not get back the amount originally invested.

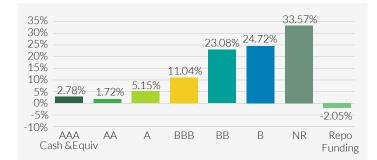
## Top Ten Holdings

| Security     | Sector | % of the whole fund |
|--------------|--------|---------------------|
| UKDAC KPF2   | RMBS   | 4.35%               |
| UKDAC KPF1   | RMBS   | 3.62%               |
| UKDAC CHL1   | RMBS   | 3.54%               |
| SYON 2019-1  | RMBS   | 3.54%               |
| OPTOM 6W     | RMBS   | 3.24%               |
| SYON 2020-2  | RMBS   | 2.96%               |
| CASTE 2020-1 | RMBS   | 2.66%               |
| ERF 5        | RMBS   | 2.44%               |
| TGCAB 2      | RMBS   | 2.43%               |
| BARLH 2      | RMBS   | 2.25%               |

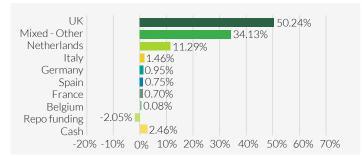
## **Key Risks**

- All financial investment involves risk. The value of your investment isn't guaranteed, and its value
  and income will rise and fall. Investors may not get back the full amount invested.
- Past performance is not a reliable indicator of future performance, and the Fund may not achieve its investment objective.
- The Fund invests in structured credit products or asset-backed securities (ABS). The issuer of such
  products may not receive the full amounts owed to them by underlying borrowers, which would affect
  the value of the Fund. Credit and prepayment risks also vary by tranche which may affect the Fund's
  perfomance.
- The Fund has the ability to use derivatives, including but not limited to FX forwards, for hedging and EPM purposes only. This may magnify gains or losses.
- Typically, sub-investment grade securities will have a higher risk of issuer default, and are generally considered to be more illiquid than investment grade securities.

#### **Rating Breakdown**



#### Geographical Breakdown (Issuer)



The fund has no direct exposure to Russia. Ukraine or Belarus.

## **Trading Information**

| TIDM                   | TFIF         |
|------------------------|--------------|
| ISIN                   | GG00B90J5Z95 |
| SEDOL                  | B90J5Z9      |
| Distribution Frequency | Quarterly    |
| AMC (%)                | 0.75         |
| OCF (%)*               | 0.96         |

\*Based on the year ended 30 September 2021. This figure may vary from year to year.

## **ESG Integration Policy**

The Fund considers environmental, social and governance (ESG) factors in the investment process, utilising an integrated approach.

#### **Further Information**



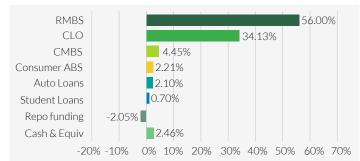
TwentyFour AM John Magrath Tel. 020 7015 8912 john.magrath@twentyfouram.com Numis

Numis Securities Sam Murphy Tel. 0207 260 1232 s.murphy@numis.com

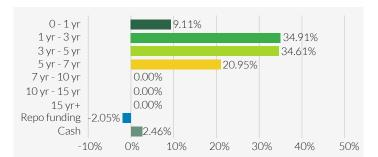
#### Further information on fund charges and costs are included on our website at www.twentyfouram.com

Further information on fund charges and costs are included on our website at www.twentyfouram.com THIS FACTSHEET IS FOR FINANCIAL ADVISERS AND INSTITUTIONAL/PROFESSIONAL INVESTORS ONLY. NO OTHER PERSONS SHOULD RELY ON THE INFORMATION CONTAINED WITHIN THIS DOCUMENT. No recommendations to buy or sell investments are implied. In making any investment in TwentyFour Income Fund, investors should rely solely on the Prospectus and the Key Information Document (KID) and not the summary set out in this document. The Prospectus and KID are available in English at www.twentyfourincomefund. com . For definitions of the investment terminology used within this document please see glossary at: https://twentyfouram.com/glossary. TwentyFour Asset Management LLP is able to assist those institutional clients who require it with meeting their Solvency II (including its UK onboarding and onshoring legislation) obligations. In particular, TwentyFour Asset Management LLP will make all reasonable endeavours to comply with the Solvency II Regulations 2015 Article 256. This financial product does not make any commitment to invest in environmentally sustainable investments in the sense of the EU Taxonomy. The EU Taxonomy specific product disclosure requirements do not apply to this financial product. As the investments of the financial product do not take into account the EU criteria for environmentally sustainable economic activities in the sense of the EU Taxonomy, the "do no significant harm" principle according to the EU Taxonomy does not apply to the investments of the financial product. Please contact the Compliance Department at compliance@twentyfouram.com for more information. TwentyFour Asset Management LLP is a Limited Liability Partnership incorporated in England under Partnership No. OC335015 with its registered office at 8th Floor. The Monument Building. 11 Monument Street. London EC3R 8AF and is authorised and resulted in the UK by the Financial Conduct OC335015 with its registered office at 8th Floor, The Monument Building, 11 Monument Street, London EC3R 8AF and is authorised and regulated in the UK by the Financial Conduct Authority, FRN No. 481888.

#### Sector Breakdown



#### Weighted Average Life Breakdown



Calculated as the expected maturity date or call date or as the weighted average life for amortising Asset Backed Securities.

### **Recent Dividends**

| Туре        | Ex-div date | Payment date | Amount |
|-------------|-------------|--------------|--------|
| 3rd interim | 20/01/2022  | 04/02/2022   | 1.50p  |
| 2nd interim | 21/10/2021  | 05/11/2021   | 1.50p  |
| 1st interim | 15/07/2021  | 30/07/2021   | 1.50p  |
| 4th final   | 22/04/2021  | 07/05/2021   | 1.91p  |
| 3rd interim | 21/01/2021  | 05/02/2021   | 1.50p  |
|             |             |              |        |